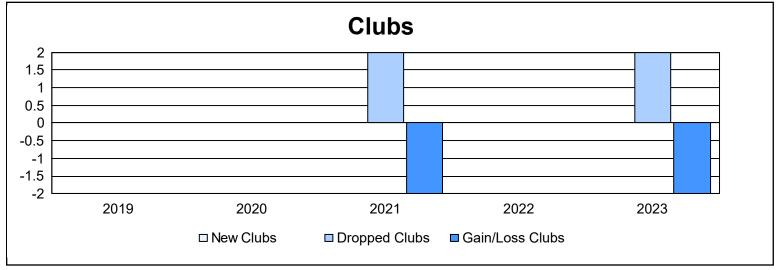
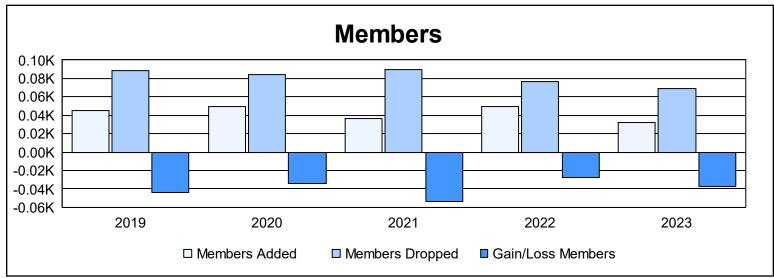
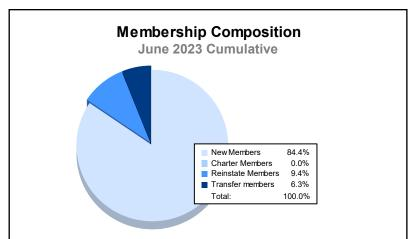
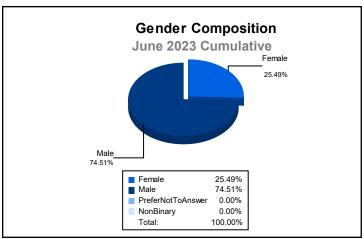
District 5 SW As of June 2023 Cumulative

Year	New Clubs	Dropped Clubs	Gain/ Loss Clubs	New Members	Charter Members	Reinstate Members	Transfer Members	Total Member Added	Total Members Dropped	Gain/ Loss Members
2018-2019	0	0	0	35	3	4	3	45	89	-44
2019-2020	0	0	0	41	0	7	2	50	84	-34
2020-2021	0	2	-2	32	1	1	2	36	90	-54
2021-2022	0	0	0	43	0	3	3	49	77	-28
2022-2023	0	2	-2	27	0	3	2	32	69	-37
Average	0	1	-1	36	1	4	2	42	82	-39









MBR0065 Page 2 of 2 3/6/2024 2:30:38PM